





### Choose the Garage Door that's Right for You



# SHORT PANEL


Short panels can be raised or recessed. The rectangular patterns are shorter. Garage doors with short panels have double the amount of rectangles as a long panel.

\*Windows and inserts are optional

## LONG PANEL

Short panels can be raised or recessed. The rectangular patterns are shorter. Garage doors with short panels have double the amount of rectangles as a long panel.





## FLUSH PANEL

Flush panels are flat. They provide straight, clean lines rather than having designs for a contemporary and sophisticated look.



### Choose the Garage Door that's Right for You

#### CARRIAGE STAMPED

Built with handcrafted details and a deeply embossed wood grain finish, this series perfectly captures the appeal of traditional carriage house doors.



#### CARRIAGE OVERLAY

Fashionable and functional garage door. Modern strength of steel and a warm authentic look with low maintenance and high durability.



#### WOOD - OVERLAY

When genuine wood is desired, our overlay doors are handcrafted to combine an insulated steel base with a wood exterior.







### orth Shore Colors, Installation Options & Window Inserts



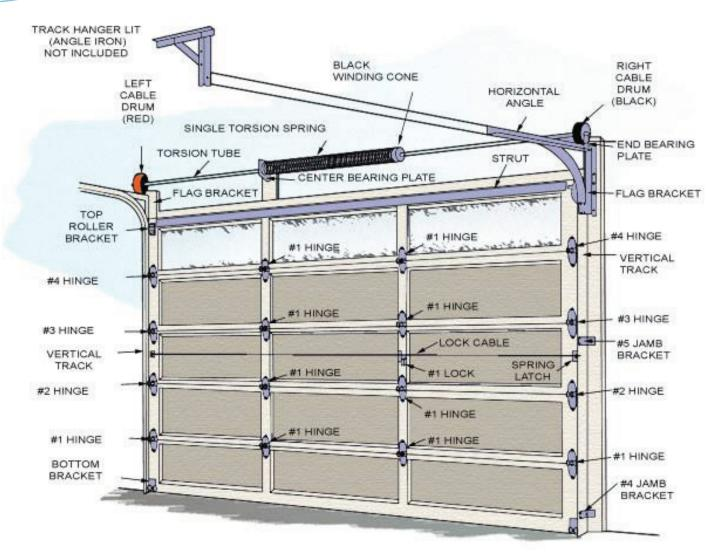


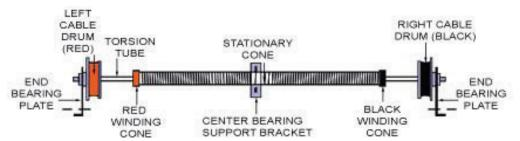






## Garage Door System









A+ BBB RATING FAMILY OWNED LOCAL COMPANY



EXPERIENCED TECHNICIANS
30+ YEARS INDUSTRY EXPERIENCE
HOLLOW GARAGE DOOR 3 YEAR PARTS & LABOR WARRANTY
INSULATED GARAGE DOOR 5 YEAR PARTS & LABOR WARRANTY



**BBB Rating: A+** 

CHECK OUT OUR GREAT REVIEWS ON GOOGLE, YELP, ANGIE'S LIST & HOMEADVISOR



See our reviews on Angie's list.